# BONANZA WEALTH MANAGEMENT RESEARCH



## 25th Janauary 2024

# Mahindra Holidays & Resorts India – BUY

CMP : Rs.396.0 Target Price : Rs.520.0 Upside : 30%+

Stop Loss: Rs.340.0 (Closing basis)

### **Investment Thesis**

- Club Mahindra is the flagship brand of Mahindra Holidays & Resorts India Limited (MHRIL). It is part of the Mahindra Group's Leisure and Hospitality sector and offers family holidays based on a timeshare model.
- MHRIL operates on a vacation ownership model, which is relatively unique in the Indian market. This model provides a predictable and stable revenue stream through membership fees and annual maintenance charges. The longterm nature of these memberships (typically 25 years) ensures a sustained cash flow.
- With over 125 resorts in India and abroad, MHRIL offers a wide range of holiday experiences. This diversity appeals to a broad customer base and reduces dependence on any single location or market segment.
- India's growing middle class and increasing disposable income are significant growth drivers for the leisure and hospitality sector. As more families seek quality vacation experiences, MHRIL is well-positioned to capture this growing market.
- The company has been steadily expanding its resort portfolio, both domestically and internationally. This expansion is not just in numbers but also in the variety of experiences offered, which enhances its appeal to a wider audience. The scalability of its business model presents opportunities for growth in new markets.
- MHRIL is leveraging technology to enhance customer experience and operational efficiency. From digital booking platforms to Al-driven customer service, technology integration is a key aspect of its strategy.
- MHRIL is exploring expansion into new segments such as wellness retreats and adventure tourism, catering to evolving consumer preferences. This diversification can open up additional revenue streams and reduce market risks.
- MHRIL has strong distribution network including 120+ branch offices, sales offices
   channel partners and leads are generated through digital route, referrals,
   etc. It also has 192 partners hotels across 100+ destinations.

### **Financials**

• MHRIL'srevenue and PAT grew by CAGR of 7.8% and 150.7%, respectively during FY21-23 led by strong demand and expanding its resort portfolio, both domestically and internationally.

Consl. (Rs.Cr)	FY21	FY22	FY23	FY24E	FY25E
Revenue	1,730	2,013	2,517	2,970	3,445
EBITDA	241	323	481	563	658
EBITDA Margin (%)	13.9%	16.0%	19.1%	18.9%	19.1%
PAT	-14	68	114	130	149
EPS (Rs.)	-0.3	1.7	2.8	3.2	3.7
P/E (x)	-1132.5	233.2	139.1	122.0	106.6
RoE (%)	-10.3%	29.5%	31.4%	34.2%	37.4%

# Stock Data Market Cap (Rs. Cr) 7,754 Market Cap (\$ Mn) 934.2 Shares O/S (in Cr) 20.20 Avg. Volume (3 month) 3,31,074 52-Week Range (Rs.) 470 / 245

Shareholding Patt	ern
Promoters	66.77%
FIIs	5.23%
Institutions	10.59%
Others (incl. body corporate)	17.41%

Key Rati	ios
Div Yield	0.1%
TTM PE	120.4x
ROE	35.9%
TTM EPS (Rs.)	3.28/-

Stock Performance												
Performa	nce	(%)				1M			6N	1		1Yr
ABSOLUTE					-4.1			-3.4			42.0	
NIFTY 500					5.8			4.	4.8 12.2			
350 300 250 200 150		~	<u></u>		^		/m	~	<b>~</b>	لو	<b>.</b>	*
05 → Jan-21	Apr-21 -	Jul-21	Oct-21	Jan-22 -	Apr-22 -	Jul-22	Oct-22	Jan-23 -	Apr-23 -	Jul-23 -	Oct-23	Jan-24
MHRIL Nifty 500												

- Annuity-based Vacation ownership (VO) and annual subscription fee (ASF) of MHRIL grew by 10.1/12.5% YoY, respectively, despite a modest 5.9% YoY growth in member base. PAT remained negative for FY21 due to low discreationaryspendings and floods at uttharakhand which resulted in low occupancy levels.
- EBITDA growth was healthy driven by lower opex across lineitems. Operating leverage due to finance costs and D&A on higher room additions YoY (+11% YoY) lead to growth in PAT in FY23.
- It is expected that growth in MHRIL over the next 1-2 years would be driven by healthy room additions and consequent member additions (5k -10k for FY23-30) due to which value unlocking is expected to be seen in returns.

### **Key Business Highlights**

- MHRIL is a leader and monopoly player in the Vacation Ownership (VO) space.
   Vacation is 4<sup>th</sup>-5<sup>th</sup>priority item for a family after house, car, durables and basic savings. MHRIL is in a sweet spot to exploit growth in the Indian domestic tourism.
- With rise in income levels customer stands awakened and are willing to pay a
  reasonable premium for high quality experience that 'Club Mahindra' offers.
  Wide variety of leisure resorts makes 'Club M' a preferred choice for
  unparalleled family vacationing experiences. It is a play on discretionary
  consumption. Demand for VO is likely to see a significant pick-up especially in
  the current inflationary environment.
- MHRIL has significantly improved consumer proposition, availability of rooms for customers and thus cash flows over trailing 7-years. As of Mar'23, the company has 2.89+ lac members. The paid member base contributes 14% of revenue.
- Club Mahindra membership for 25-years (CM-25) is the flagship product of MHRIL that offers seven days of holidays every year. 25-year longcommitment act as a setback in certain cases especially to tap young millennials (28-35 years), thus, MHRIL introduced 'Go Zest' – a 3-year product in 2021. Eventually, MHRIL plans to upgrade the Go Zest member into CM-25.

### Valuation

We believe, overall demand environment continues to remain stabilized. The occupancy rate of 84% in FY23 versus 74% in FY22 shows a strong recovery trajectory. This trend is a positive indicator for future revenue stability and growth.

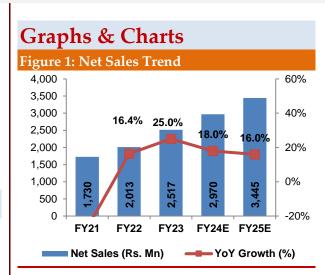
The ongoing CapEx of Rs. 835 crores for various projects reflects the company's commitment to growth and expansion. The plan to double room inventory from 5,000 to 10,000 keys by FY30 demonstrates a long-term growth strategy. This expansion should be analyzed in terms of potential revenue increase, market share growth, and long-term return on investment. The visibility of about 750 keys in FY24 and the planned investment of Rs. 1,600-1,700 crores over three to four years indicate a robust pipeline of projects. This should be evaluated for its impact on the company's financials, including debt levels, interest coverage, and cash flow implications.

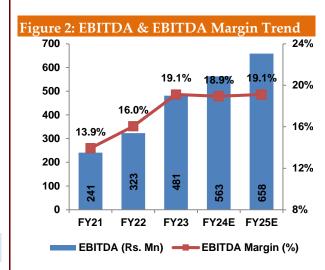
The specific investments in Kandaghat (Rs. 200 crore) and Ganpatipule (Rs. 250 crore) for FY24 should be assessed for their individual return potentials, market positioning, and competitive advantages.

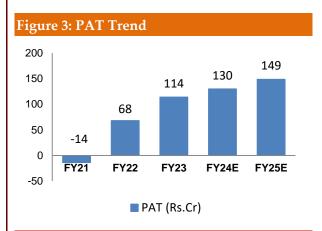
We are assigning BUY rating to Mahindra Holidays & Resorts India Limited (MHRIL) and value at 140.5x FY25E EPS of Rs.3.70 to arrive at target price of Rs.520.00, an upside of  $\sim 30.0\%$ +.

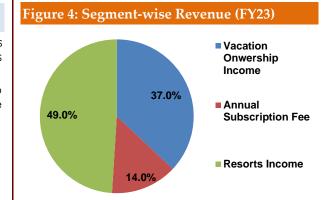
### **Risk & Concern**

- Managing a large number of resorts across various locations poses operational challenges. Any lapse in service quality can affect the brand's reputation.
- Trends in travel and tourism can change rapidly. The company needs to continuously adapt to evolving consumer preferences, such as the growingdemand for eco-friendly and sustainable tourism options.









Name Rajesh Sinha Designation
Sr. Research Analyst

**Disclosure:** M/s. Bonanza Portfolio Ltd here by declares that views expressed in this report accurately reflect view point with subject to companies/securities. M/s. Bonanza Portfolio Ltd has taken reasonable care to achieve and maintain independence and objectivity in making any recommendations. The Analysts engaged in preparation of this Report or his/her relative: - (a) do not have any financial interests in the subject company mentioned in this Report; (b) do not own 1% or more of the equity securities of the subject company mentioned in the report as of the last day of the month preceding the publication of the research report; (c) do not have any material conflict of interest at the time of publication of the Report. The Analysts engaged in preparation of this Report:- (a) have not received any compensation from the subject company in the past twelve months; (b) have not managed or co-managed public offering of securities for the subject company in the past twelve months; (c)have not received any compensation for investment banking or merchant banking or brokerage services from the subject company in the past twelve months; (d) have not received any compensation for products or services other than investment banking or merchant banking or brokerage services from the subject company in the past twelve months; (e) has not received any compensation or other benefits from the subject company or third party in connection with the Report; (f) has not served as an officer, director or employee of the subject company; (g) is not engaged in market making activity for the subject company.

M/s. Bonanza Portfolio Ltd is a registered Research Analyst under the regulation of SEBI, the year 2014. The Regn No. INH100001666 and research analyst engaged in preparing reports is qualified as per the regulation's provision.

**Disclaimer:** This research report has been published by M/s. Bonanza portfolio Ltd and is meant solely for use by the recipient and is not for circulation. This document is for information purposes only and information / opinions / views are not meant to serve as a professional investment guide for the readers. Reasonable care has been taken to ensure that information given at the time believed to be fair and correct and opinions based thereupon are reasonable, due to the nature of research it cannot be warranted or represented that it is accurate or complete and it should not be relied upon as such. If this report is inadvertently send or has reached to any individual, same may be ignored and brought to the attention of the sender. Preparation of this research report does not constitute a personal recommendation or take into account the particular investment objectives, financial situations, or needs of individual clients. Past performance is not a guide for future performance. This Report has been prepared on the basis of publicly available information, internally developed data and other sources believed by Bonanza portfolio Ltd to be reliable. This report should not be taken as the only base for any market transaction; however this data is representation of one of the support document among other market risk criterion. The market participant can have an idea of risk involved to use this information as the only source for any market related activity. The distribution of this report in definite jurisdictions may be restricted by law, and persons in whose custody this report comes, should observe, any such restrictions. The revelation of interest statements integrated in this analysis are provided exclusively to improve & enhance the transparency and should not be treated as endorsement of the views expressed in the analysis. The price and value of the investments referred to in this report and the income from them may go down as well as up. Bonanza portfolio Ltd or its directors, employees, affiliates or representatives do not assume any responsibility for, or warrant the accuracy, completeness, adequacy and reliability of such information / opinions / views. While due care has been taken to ensure that the disclosures and opinions given are fair and reasonable, none of the directors, employees, affiliates or representatives of M/s. Bonanza portfolio Ltd shall be liable. Research report may differ between M/s. Bonanza portfolio Ltd RAs and other companies on account of differences in, personal judgment and difference in time horizons for which recommendations are made. Research entity has not been engaged in market making activity for the subject company. Research analyst has not served as an officer, director or employee of the subject company. Research analyst have not received any compensation/benefits from the Subject Company or third party in connection with the research report.

M/s. Bonanza Portfolio Ltd at Bonanza House, Plot No. M-2, Cama Industrial Estate. Walbhat Road, Goregaon (E), Mumbai – 400063 Web site: https://www.bonanzaonline.com

Research Analyst Regn No. INH100001666

SEBI Regn. No.: INZ000212137

BSE /NSE/MCX: | CASH | DERIVATIVE | CURRENCY DERIVATIVE | COMMODITY SEGMENT |

| CDSL: | 120 33500 | NSDL: | IN 301477 | | PMS: INP 000000985 | AMFI: ARN -0186